

# Isolation and Disconnection of Customer Service Mains

### **Document summary**

The purpose of this document is to detail the general process and technical requirements when Customer Installations (LV or HV) are to be isolated or disconnected, temporarily or permanently. This includes specific technical detail on how Service Mains should be 'made safe'.

## **Document approval**

Version	4	
Document Owner	Clark PULLAN Customer Connections Technical Manager	
Document Approver	Rachel WANSBONE General Manager - Customer and Community	
Date Published	11/03/2025	
Date for Next Review	10/03/2028	

Published Date:

11/03/2025

Next Review Date:

10/03/2028

## Table of contents

1.0	Introduction	4
1.1	Purpose	4
1.2	Scope	4
1.3	Application	4
2.0	References	5
3.0	Definitions	6
4.0	Overview	8
5.0	Temporary Isolations & Disconnections	8
5.1	Reactive: Safety Isolations & Disconnections	8
5.1.	High Level Process - Reactive Safety Isolations & Disconnections	10
5.2	Planned: Isolations for Customer Works	11
5.2.2 5.2.2 5.2.3 5.2.4	<ul> <li>High Level Process – Planned Isolations for Customer Works</li> <li>LV Temporary Isolations</li> </ul>	11 12 13 13
5.3	Safety Isolation Tags	14
5.3.1	Safety Isolation Tag	14
5.4	'Retailer Managed' Temporary Isolations	15
5.4. <sup>2</sup> 5.4.2	1	15 16
5.5	'Retailer Managed' Temporary Isolations – maximum time frame	16
5.6	LV Isolations - Technical Requirements	16
5.7	LV Livening Requirements	17
5.8	HV Temporary Isolations	17
5.8.	HV Isolations – Technical Requirements	17
5.9 Isolati	Northpower Network Owned HV Reconnection Requirements – Temporary Hons	IV 18
5.10 Isolati	Privately Owned/Operated HV reconnection requirements – Temporary HV ons	18

Controlled Document

11/03/2025

6.0	Temporary Disconnections for Prescribed Electrical Works	18
6.1	Request Process – via Northpower	18
6.2	Reconnection Requirements - Temporary Disconnections	18
7.0	Permanent Disconnections (Decommissions)	18
7.1	Overview	18
7.2	Request Process - via Retailer	19
7.3	Request Process - via Northpower Network	19
7.4	Permanent Disconnection Process	21
7.5	Permanent Disconnection Scenarios	22
7.6	Ownership of Equipment	22
7.7	Low Voltage Disconnections	22
7.7.1	LV Disconnections – Technical Requirements	23
7.8	High Voltage (HV) Disconnections	23
7.8.1 7.8.2		23 23
7.9	Completion Documentation & As-Built	24
7.9.1 cond	Specific Requirement for assessment of disconnections of overhead uctors LV and HV	24
8.0	8.0 Disconnection of Distributed Generation (or Embedded Generation) 25	
8.1	Disconnecting Installation	25
8.2	Decommissioning the Generation system (only)	25
9.0	Document Review History	25
Appendix 1: Technical Requirements for "Made Safe"- Temporary Isolations& Disconnections26		
	ix 2: Technical Requirements for "Made Safe" – Permanent nections/Decommissions	27

11/03/2025

Next Review Date:

10/03/2028

#### 1.1 Purpose

The purpose of this document is to detail the general process and technical requirements when customer Service Mains (LV or HV) are to be isolated or disconnected, temporarily or permanently.

This document includes specific technical details on how Service Mains should be 'made safe' when temporarily or permanently disconnected or isolated from the Northpower electricity network.

#### 1.2 Scope

This document describes the background, technical requirements, and processes to be followed when customer Service Mains are being:

- Temporarily isolated (or disconnected) for reasons of safety: •
  - Reactive (unplanned) situations where there are safety concerns (i.e., a "check for safety")
  - Planned to allow customers to undertake private works near or on their service mains.
- Retailer managed temporary isolations (for retailer business purposes)
- · Permanently disconnected (or decommissioned)

#### **Exclusions:**

The below activities are excluded from this document:

- Customer Service Mains or Installations identified as unsafe follow the process detailed in Network's Unsafe Service Mains and Installations Standard. This includes the WorkSafe notification requirements.
- Managing incidents where HV and LV lines clash. Refer to Managing High and Low Voltage Clash Events Procedure.

#### 1.3 Application

This standard shall be used by Retailers, Northpower staff and Contractors when customer Installations (LV or HV) are to be isolated or disconnected, temporarily or permanently.

Published Date:

11/03/2025

Next Review Date:

Internal Reference	Details
New LV Service Connections Standard	Northpower's core processes and technical requirements for low voltage service connections to Northpower's network.
Customer Initiated Works (CIW) Standard	This document details Northpower's standard for managing Customer Initiated Works, where a customer connection requires works to amend or upgrade the electricity distribution network to enable their connection to the distribution network.
Asset Ownership Identification and Demarcation Standard	This standard details Northpower Network's requirements for the identification and demarcation of ownership, inspection and maintenance guidelines and transfer of ownership process for electricity reticulation.
Network Approved Contractor Standard	Requirements for contractors obtaining Network Approved Contractor Status, allowing specifically approved work activities on (or in close proximity to) the Northpower electricity network.
Unsafe Customer Service Mains and Installations Standard	Northpower's procedure for managing customer owned unsafe Service Mains or Customer Installations, including managing risks to health and safety, customer management and notifications to WorkSafe (where applicable which includes details for Safety Isolation Tags and Safety Cards).
Distribution As-Built Records Standard	Northpower requires new construction, corrective and reactive maintenance activities that impact the Northpower Network to be provided to an approved As-Built standard. This document details the Network's requirements for all As-Built documentation, including As-Built plans, data capture forms, test records and photographs.
Reactive Safety Isolations and Disconnections Process	High Level Process
Planned Isolations for Customer Works Process	High Level Process

External Reference	Details
AS/NZS 3000	Electrical Installations (Australian/New Zealand wiring rules)
AS/NZS 4777	Grid Connection of Energy Systems via Inverters
Electricity Act 1992	Sets the framework for electrical safety. www.legislation.govt.nz
EEA (Electricity Engineers Association) Guides	Guides including: EEA Guide for Livening of Service Connections to Premises EEA Guide to Live LV Electrical Work EEA Safe Practices
Electrical Safety Regulations (ESR)	Electricity (Safety) Regulations 2010. www.legislation.govt.nz
SM-EI (Safety Manual Electricity Industry)	The Safety Manual – Electricity Industry (SM-EI), Parts 1-3
https://northpower.com/	Northpower website
https://service.northpower.com/	Northpower Service Central

Published Date: 11/03/2025

Next Review Date: 10/03/2028

Terminology	Definition	
Certificate of Compliance (COC)	A Certificate of Compliance (COC) as required by and defined in the Electricity Safety Regulations. A COC includes a statement by the issuer confirming that the prescribed electrical work has been done lawfully and safely.	
Connected, Energised or Livened	The installation is electrically connected to the network.	
Certificate of Verification (COV)	A Certificate of Verification (COV) purpose is to verify the <b>condition and</b> safety of the electrical circuits in the property.	
Customer	The person(s) associated with the electricity Installation (including property owner, tenant etc.), who makes a request to Northpower	
Customer Initiated Works (CIW)	<ul> <li>Work to construct new assets that would form part of Northpower's network (and be owned by Northpower) and work to upgrade, alter or relocate existing Northpower assets for any of the following purposes:</li> <li>The extension of the Northpower network including new subdivisions.</li> <li>The modification of the Northpower network to meet the electrical capacity needs for new or existing Customer connections.</li> <li>The moving, relocating or altering of the existing Northpower network assets for an existing Customer or a third party interested in relocating the assets.</li> </ul>	
Decommissioned	<ul> <li>Two parts to decommission:</li> <li>1. Physical disconnection from the network, see disconnected definition below.</li> <li>2. Removal of meters by the MEP / retailer associated with the ICP.</li> </ul>	
Disconnected /disconnection	The installation or private works is physically disconnected by removing all the phase wires (including any pilot wire if present) plus the neutral from the Northpower network. Typically, this connection would be at the Point of Supply or nearest connection to Northpower's network. The objective of a disconnection is to ensure that there are NO LIVE lines present for an installation that is no longer used.	
Electrical Safety Certificate (ESC)	Electrical Safety Certificate	
Field Service Providers (FSP)	Contractors engaged by Northpower network, including Northpower Contracting	
High Voltage (HV)	As defined in the Electricity Safety Regulations	
Installation Control Point (ICP)	The point at which a consumer's service is connected to the Northpower network.	
Installation	<ul> <li>Defined as "Electrical Installation" under the Electricity Act, Pt1, s2 (1): Means all fittings –</li> <li>That form part of a system for conveying electricity; and</li> <li>That form part of such a system at any point from the point of supply to a consumer to any point from which electricity conveyed through that system may be consumed; and</li> <li>Includes any fittings that are used, or designed or intended for use, by any person, in or in connection with the generation of electricity for that person's use and not for supply to any other person; but</li> </ul>	

Published Date: 11/03/2025

Next Review Date: 10/03/2028

Warning: Distributed copies of this document may not be the latest. The most up-to-date version is located on the Northpower Intranet.

Terminology	Definition		
	Does not include any electrical appliance		
Isolation	The act of removing the electricity supply from an installation (i.e., de- energising) by an operating action of removing a link, such as a fuse or isolator link.		
Low Voltage (LV)	As defined in the Electricity Safety Regulations		
Livening Agent	A Network Approved Contractor, who is specifically authorised to liven connections to the network.		
Long Term Disconnected	ICPs (Installation Control Point) which had the Registry Status of Disconnected Vacant for several years and where the occupiers have not agreed to permanent disconnection (decommissioning) and the connection is physically disconnected from the Northpower Network by removal of the service connection from the Northpower Network. Section 105 of the Electricity Industry Act 2010 places an obligation on Northpower to ensure a continuance of supply to existing ICPs.		
Made Safe (made Electrically Safe)	Means, in relation to works, installations, fittings, appliances, and associated equipment, that there is no significant risk that a person or property will be injured or damaged by dangers arising, directly or indirectly, from the use of, or passage of electricity through, the works, installations, fittings, appliances, or associated equipment. (E(S)R definition).		
Metering Equipment Provider (MEP)	Under section 5 of the Act, an MEP means a person who, in accordance with the Code: (a) assumes responsibility for any metering installation; or (b) is appointed to be responsible for any metering installation		
Network Approved Contractor (NAC)	Contractors that have been pre-approved by Northpower to undertake specified works on, or in close proximity to, the Northpower network. These are generally engaged directly by non-Northpower parties (i.e., Retailer, Customer etc.)		
Northpower	Northpower's 'electricity network,' the owner and operator of the electricity distribution network.		
Northpower Contractor	A Contractor engaged by Northpower to undertake works on the network, in this case the isolation or disconnection of the installation.		
Point of Connection	The point where the installation's service connects to Northpower's network generally with service fuses.		
Point of Supply	As defined in section 2(1) of the Electricity Act: Generally, the Point of Supply, in relation to any premises, is the point at which fittings used or intended to be used for the exclusive purposes of supplying electricity to those premises enter those premises.		
Prescribed Electrical Works (PEW)	As defined in <i>Electricity (Safety) Regulations</i> . Regulations <i>65, 67, 73</i> and <i>74</i> state that anyone energising a main switchboard where Prescribed Electrical Work is being carried out must ensure that all applicable testing requirements of the Regulations have been carried out.		
Retailer	The electricity retailer who the Customer purchases electricity from, and who has a contractual relationship with Northpower under a Distribution Agreement.		

Published Date: 11/03/2025

Next Review Date: 10/03/2028

Terminology	Definition	
ROI (Record of Inspection)	Record of Inspection is a formal document detailing an inspection of high-risk prescribed electrical work (PEW) as required by Regulation 72 of the Electricity (Safety) Regulations 2010	
Safety Card	Safety Cards are used for the purpose of leaving important information on site, either with Customers directly or left at the premise (for example in their letter box/doorstep). These are provided as a notification of issues and/or as a prompt for contacting Northpower.	
Safety Isolation Tag	A tag/notice attached to the point of isolation for the purpose of providing a physical warning to any person(s) that Northpower has isolated the electrical assets for safety purposes.	
Service Main	The privately owned connection from the Point of Supply to the Installation's main MEN (Multiple Earthed Neutral) switchboard.	
Unsafe Service Main	Private service main (overhead line or underground cable) or installation assets that pose an immediate or imminent danger to persons, property or animals. Refer to <i>Unsafe Customer Service Mains and Installations</i> for full details and procedure.	

### 4.0 Overview

This document has been structured to detail requirements for the range of scenarios Northpower encounters for Customer Service Mains and their isolation or disconnection.

- Temporary Isolations and Disconnections (for planned and reactive situations including where required for Prescribed Electrical Works)
- Permanent Disconnections Disconnection of distributed generation .
- Northpower's 'made safe' requirements for common scenarios, including example • diagrams (refer to Appendices)

### 5.0 Temporary Isolations & Disconnections

Temporary Isolations (and Disconnections) are initiated for two purposes - either planned or on a reactive basis (unplanned).

#### 5.1 **Reactive: Safety Isolations & Disconnections**

Where a customer (or member of the public) has concerns about the safety of electrical assets, they should contact Northpower's Fault Line: 0800 10 40 40.

Northpower will log the call and send a Field Service Provider to assess the risks (commonly referred to as a "check for safety") and take the appropriate action:

- Where a Customer Service Main or Installation is assessed as:
- Being unsafe (posing an imminent danger to persons or property): •
- the Field Service Provider will Isolate this ICP for safety and complete the Unsafe Customer Service Mains form. This Installation shall not be relivened until the repairs meet the requirements listed in section 5.7 LV Livening Requirements.

Published Date:

11/03/2025

Controlled Document

- **Needing repair works** to avoid becoming unsafe, the <u>Unsafe Customer Service</u> <u>Mains and Installations process shall be followed.</u>
- **No safety concerns** the Field Service Provider will advise the customer and advise the NOC of their findings.
- Costs for 'Check for Safety' services

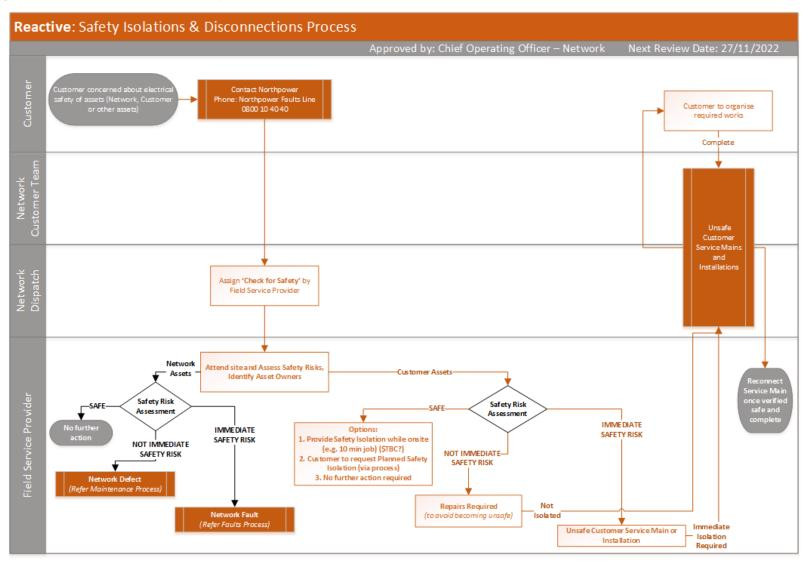
Northpower provides the "check for safety" as a free safety service, and there is no cost for the initial call out. However, there will be costs for any works required on Customer Service Mains or Installations.

Published Date: 11/03/2025

Next Review Date:

10/03/2028

#### 5.1.1 High Level Process - Reactive Safety Isolations & Disconnections



Warning: Distributed copies of this document may not be the latest. The most up-to-date version is located on the Northpower Intranet.

#### 5.2 Planned: Isolations for Customer Works

#### 5.2.1 Request Process - via Northpower

All customer requests for planned temporary **isolations** of an Installation shall be lodged by the Customer contacting Northpower – either by:

**Website:** Requests can be made through 'Northpower Service Central' from the Northpower website: <u>https://service.northpower.com/</u>

#### Phone: Contacting Northpower on 0800 10 40 40

When applying for a Safety (Temporary) Isolation Service the customer will be required to let Northpower know the date and time that they require the power reconnected.

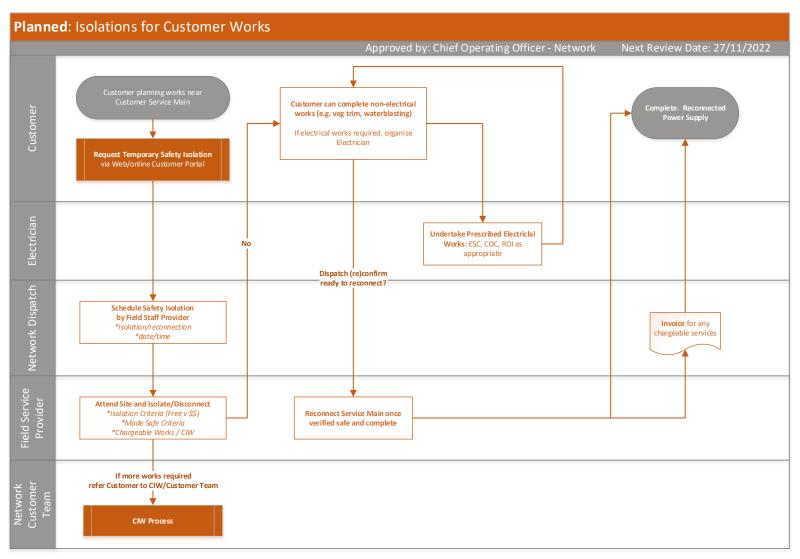
Further information on the request process is available on Northpower's website www.northpower.com and search: Arrange a Safety (temporary) isolation.

Northpower will then organise for a Northpower Contractor to undertake the temporary Isolation (or Disconnection) in accordance with this standard.

Published Date: 11/03/2025 Next Review Date:

10/03/2028

#### 5.2.2 High Level Process – Planned Isolations for Customer Works



 Published Date:
 Next Review Date:
 Document Approver:

 11/03/2025
 10/03/2028
 Community

© Northpower Limited 2020 Page: 12

#### 5.2.3 LV Temporary Isolations

Where requested, Northpower will provide a safety isolation service to Customers when they wish to undertake planned works safely near or on their LV Service Main (overhead line/underground cable) supplying their Installation.

The Service Main will be de-energised. This is typically to allow Customers to undertake planned private works safely on their property, including minor tree trimming, painting, routine property repairs, and building a fence above an underground service main cable.

#### 5.2.4 LV Isolation Charges and Conditions

#### Free of charge:

- An Isolation can be achieved by de-energising only (i.e., pulling the supply fuses) to the Customer Service Main that supplies the Installation.
- The request for an Isolation:
  - has been received by Northpower at least two (2) working days in advance of the required isolation date; and
  - has a requested Isolation day/time during normal business hours (i.e., weekdays between 8 am and 4 pm).
- Two (2) isolations per annum per Installation will qualify for free Isolation. Additional Customer requests will be chargeable. Note: Under extenuating circumstances, Northpower's General Manager - Customer and Community has the discretion to waive this requirement.

#### Chargeable:

If the Isolation request does not meet the above conditions, Northpower may charge for the Isolation service. Specifically, when:

• Isolation requires the Service Main to be **physically disconnected** (i.e., the wires – including the neutral - of the Service Main must be cut away from Northpower's network, then this work shall be treated as chargeable and handled in accordance with *section 6* **Temporary Disconnections for Prescribed Electrical Works**.

#### Timing of Isolation (and Reconnection)

Northpower will use its best endeavours to undertake the Isolation at the requested time; however, it cannot be guaranteed. This service is dependent on the availability of a Northpower Contractor (e.g., they may all be busy attending to faults), and network fault responses shall take precedence over requests for temporary isolations.

Published Date:

11/03/2025

Next Review Date:

#### 5.3 Safety Isolation Tags

Safety Isolation Tags are to be attached to the point of isolation for the purpose of providing a physical warning to any person(s) that Northpower has isolated the electrical assets for safety purposes.

Safety Isolation Tags shall be:

- Attached to the point of isolation for the service main/installation.
- Contain the contact phone number for Northpower, so any person(s) can source further detail on the Safety Isolation and required actions.
- Be recorded into Northpower's works management (currently called "Footprints") and customer management systems.

#### 5.3.1 Safety Isolation Tag

Northpower	Nort	npowe	r
ICP:	Disconnecti	ons Comp	leted
This installation has been disconnected by:	All phase, Neutral a	nd Pilot conne	ections are
Jame:	Disconnected	Yes	No
ompany:	Fuse removed	Yes	No
ontact Phone:			
ison:	Size		Amp
	Line drop	Yes	No
NOT RECONNECT WITHOUT AUTHORISATION FROM NORTHPOWER	Date:		
	Disconnecti	ons Comp	leted
Safety Disconnection Only e service main connection to the network is altered	All phase, Neutral a		
rges may apply.	Disconnected	Yes	No L
r electricity has been disconnected by:	Fuse removed	Yes	No
ipany:	Size		Amp
son:	Line drop	Yes	No
on Required:	Date:		
Once you have been advised it is safe to	If disconnected for changes have been reinspection		nstallatio
connect, please call <b>Northpower</b> to arrange reconnection. ase quote this ICP:	Concern or complaint? Cal our free complaints proces 0800 104 040	S.	ebsite to acc orthpower.c
ase hand this card to the service person who perform the reconnection.	Utilities Disputes can also free and independent. 0800 22 33 40		omplaints. It disputes.cc

Published Date: 11/03/2025 Next Review Date:

10/03/2028

#### 5.4 'Retailer Managed' Temporary Isolations

Northpower allows Retailers to undertake temporary Isolations and re-energisations of their customers installations provided specific criteria are met. This includes underground and overhead service connections.

Note: This includes electronic disconnections at the meter leaving the service main live, as well as removal of fuse links or similar to affect an isolation for works (i.e.: install of meters).

Examples of when Retailers may wish to undertake this includes (but are not limited to):

- Customers with electricity accounts that are overdue/bad debts
- Vacant premises
- Change of Customer (move-in / move out)
- Installation of Metering

#### 5.4.1 Requirements for Retailers

A Retailer who wishes to undertake this work must meet the following requirements:

- The works are **limited to only** removing/reinserting the service fuse, excluding any works or modifications to Northpower network assets. This is limited to the items in *Appendix 1: Technical Requirements for Temporary Isolations and Disconnections:* 
  - LV Overhead Service
  - LV Pole Riser Cable
  - LV Underground Service
- The Retailer engages a Network Approved Contractor, who holds current Northpower authorisation(s) specifically for work activity(s):
  - LV Service Connections & Disconnections (de-energised) Overhead
  - LV Service Connections & Disconnections (de-energised) Underground
  - o Refer to the Network Approved Contractor Standard for further details
- The Network Approved Contractor must apply their company's 'Isolation Tag,' which:
  - o must clearly identify their company name and contact details, and
  - where practicable also includes: a reference, date of isolation, reason for isolation.
- The Retailer manages all aspects of the process, including the customer relationship, works and associated costs. This includes all relevant processes for the management of medically dependent customers.

#### 5.4.2 Procedure for Retailers

Where Retailers undertake temporary isolation or re-energisation, the following core process applies:

- The Retailer is to communicate with their customer appropriately
- The Retailer is to ensure any relevant update(s) are made to the ICP Registry.
- The Retailer is responsible for the costs incurred in managing the Isolation and livening process.
- The Retailer is responsible for all aspects related to managing their customer, communications, costs, and disputes. This includes all relevant processes for the management of medically dependent customers.

If Northpower receives any communications (queries, complaints) from the Customer, these will be redirected to the relevant Retailer.

#### 5.5 'Retailer Managed' Temporary Isolations – maximum time frame

Northpower will monitor the length of time a retailer managed temporary isolation is in place via Northpower's customer relationship management (CRM) system and the registry designation for the ICP being "inactive". When the isolation reaches a two-year limit, Northpower will instigate, through email contact with both the customer and their retailer, the permanent disconnection/decommissioning process outlined within this standard. This is to avoid long term isolations resulting in unsafe customer owned installations due to inactivity, with the possibility of creating an unsafe connection to the Northpower network. A two-year period has been selected as this would allow a project around a re-build or upgrade to an ICP to be completed within that time period.

- The Retailer is to communicate this time limit with their customer appropriately.
- The Retailer is to ensure any relevant update(s) are made to the ICP Registry.
- The Retailer is responsible for all aspects related to managing their customer, communications, costs, and disputes. This includes all relevant processes for the management of medically dependent customers.
- If the permanent disconnection process is instigated, the customer will be responsible for any costs associated with metering (from their retailer) and for the works to complete the physical disconnection from the Northpower network (from their selected network approved contractor). There would be no direct costs from Northpower network to the customer.

#### 5.6 LV Isolations - Technical Requirements

<u>LV Isolations shall be undertaken by following</u> Appendix 1: Technical Requirements for Made Safe – Temporary Isolations & Disconnections.

11/03/2025

#### 5.7 LV Livening Requirements

Livening (i.e., the process of re-energising the Installation by replacing the fuses at the point of Isolation for the Service Main) shall meet the following requirements:

- Review the information on the relevant (*Safety*) *Isolation Tag* that has been applied by the contractor who isolated the Service Main. Where required, contact the contractor for further information to enable the reconnection to proceed further.
- Before reconnecting to a power supply of a low or extra-low voltage Installation or part Installation on which Prescribed Electrical Work has been done, the person making the connection must follow the requirements of Regulation 73A, Electricity (Safety) Regulations. The Customer's Electrical contractor or Inspector shall provide certification as relevant to the risk category of PEW:
  - High Risk Work requires a ROI and COC
  - o General Risk Work requires a COC
  - Low Risk Work requires an ESC or COC
- Before reconnecting to a power supply of a low or extra-low voltage installation or part Installation when no general or high-risk prescribed electrical work has been done, if the period since the last disconnection or isolation of the installation or part installation is <u>more than 6 months</u>, then the person proposing to reconnect or restore supply must follow the requirements of Regulation 74 of the Electricity (Safety) Regulations (Reconnecting or Restoring Power Supply to Certain Low Voltage Installations).
  - This includes a Certificate of Verification (COV), which is to be provided by the Customer's Electrical Contractor or Inspector
- Follow the requirements prescribed in Northpower's *New LV Service Connections* standard, particularly the *Connection and Livening* section.
- Comply with SM-EI parts 1-3.
- Comply with EEA Guides, including:
  - o EEA Guide for Livening of Service Connections to Premises
  - EEA Guide to Live LV Electrical Work

#### 5.8 HV Temporary Isolations

Requests from Customers for the temporary isolation of HV Service Mains are chargeable due to the special isolation and access requirements that apply to works on high voltage lines. The provisions of section 6 *Temporary Disconnections for Prescribed Electrical Works* will apply.

#### 5.8.1 HV Isolations – Technical Requirements

HV<u>Isolations</u> shall be undertaken by following *Appendix 1: Technical Requirements for* Made Safe – Temporary Isolations & Disconnections. Controlled Document

Published Date:

11/03/2025

Next Review Date:

#### 5.9 Northpower Network Owned HV Reconnection Requirements – Temporary HV Isolations

The Electricity Safety Regulations treat HV Installations as 'works'. Northpower's requirements for reconnecting an HV Installation to the network include:

- A written assurance (HV COC / ROI) from the owner or operator of the HV network that it is safe to liven, and
- If Prescribed Electrical Work has been carried out, confirmation evidence that the testing requirements prescribed in Regulation 38 in the Electricity (Safety) Regulations have been complied with.

#### 5.10 Privately Owned/Operated HV reconnection requirements – Temporary HV Isolations

The Electricity Safety Regulations require the following concerning reconnection of Privately Owned/Operated HV Installations:

- If Prescribed Electrical Work has been carried out, then testing requirements is prescribed in Regulation 38 in the Electricity (Safety) Regulations, and
- All high-risk work done on high voltage installations must be inspected and a COC and ROI issued.

#### 6.0 Temporary Disconnections for Prescribed Electrical Works

Any Prescribed Electrical Work that requires a Service Main to be disconnected from, or the alteration of Northpower's network, should be treated as if the work is *Customer Initiated Work* and are fully chargeable to the person requesting the works.

<u>For clarity</u>, this includes where the Service Main must be **physically disconnected** (i.e., the wires – including the neutral - of the Service Main must be cut away from Northpower's network (e.g., a line drop)). This work is excluded from the Isolation service outlined in *section 5.2.3 LV Temporary Isolations.* 

#### 6.1 Request Process - via Northpower

All requests for temporary disconnections for Prescribed Electrical Work are to be lodged by the Customer through the request process outlined in section *5.2.1 Request Process*.

#### 6.2 Reconnection Requirements - Temporary Disconnections

Refer to section 5.7 - LV Livening Requirements.

#### 7.0 Permanent Disconnections (Decommissions)

#### 7.1 Overview

The main purpose of a permanent disconnection (decommission) from the Northpower network, as opposed to a temporary one, is to <u>permanently disconnect the installation</u> from the Northpower network and to leave the site property in a safe state.

It is required that <u>all conductors</u> on the installation be physically disconnected (cut away) from the network. The point of disconnection shall be left in a clean, safe state with minimal

Controlled Document

11/03/2025

disturbance to the public and to private property. Northpower's technical requirements for ensuring a Service Main is 'made safe' is provided in the *Appendices* of this document.

#### 7.2 Request Process - via Retailer

Customer requests for permanent disconnections (decommissions) made through the retailer should be referred to the Northpower online portal where the customer can complete the decommission request (<u>https://service.northpower.com/</u>).

Following receipt of this request, Northpower Network customer care team (CCT) will assign a request for permanent disconnection (decommission) with a Northpower Network Approved Contractor. The NAC will undertake the works and return a service connection as built plan to Northpower Network to confirm the permanent disconnection has taken place and physical disconnection from the Northpower Network has been achieved.

Charges to complete the customer's request for these works are to be issued by the NAC directly to the customer. Any charges to the customer for retrieval of the metering equipment for the installation are to be issued directly from the Retailer to the customer.

If the works required to complete the physical disconnection from the network connection point for the installation result **in the need for remedial works on the network connection point** to allow the disconnection to take place (e.g.: a guy wire required to support network pole). The Northpower Network approved contractor can seek payment for that from Northpower Network. The service connection as built plan will be used as assessment to the works required and costs involved for payment by Northpower Network.

All other remedial works to complete the disconnection on the customer installation (e.g.: a guy wire on a private pole on customer property), costs associated are to be sort from the customer by the NAC.

On receipt of a Service Connection As Built plan from the NAC to indicate works completion, Northpower Network CCT will confirm completion of physical disconnect works have been completed. Following confirmation, a response will be issued to the customers Retailer to allow update to the status of the installations ICP within the registry.

A request will also be sent to Northpower Networks GIS team to scan the received SCAB against the installation and update all relative fields for the installation.

A request will also be sent to Northpower Networks Netdata team to ensure ICP status is updated AXOS. If not, Netdata team to follow up with retailer/MEP to ensure registry status is finalised.

Decommission request can then be closed out.

#### 7.3 Request Process - via Northpower Network

Customer requests for permanent disconnections can be lodged by the Customer by Contacting. Northpower Network via the online portal (https://service.northpower.com/) and request a permanent disconnection

Controlled Document

Published Date:

11/03/2025

Northpower Network is then required to contact the Retailer by email and request retrieval of metering equipment from the installation on the customers behalf. Following this request, Northpower Network Customer Care team (CCT) will assign a request for permanent disconnection with a Northpower Network Approved Contractor and provide retailer contact details to the NAC to allow them to liaise with the retailer around a suitable disconnection day and time.

The NAC will undertake the works and return a service connection as built plan to Northpower Network CCT, to confirm the permanent disconnection has taken place and physical disconnection from the Northpower Network has been achieved.

Charges to complete the customer's request for these works are to be issued by the NAC directly to the customer. Any charges to the customer for retrieval of the metering equipment for the installation are to be issued directly from the Retailer to the customer.

If the works required to complete the physical disconnection from the network connection point for the installation result **in the need for remedial works on the network connection point** to allow the disconnection to take place (e.g.: a guy wire required to support network pole). The Northpower Network approved contractor can seek payment for that from Northpower Network. The service connection as built plan will be used as assessment to the works required and costs involved for payment by Northpower Network.

All other remedial works to complete the disconnection on the customer installation (e.g.: a guy wire on a private pole on customer property), costs associated are to be sort from the customer by the NAC.

On receipt of a Service Connection As Built plan from the NAC to indicate works completion, Northpower Network CCT will confirm completion of physical disconnect works have been completed. Following confirmation, a response will be issued to the customers Retailer toto allow update to the status of the installations ICP within the registry.

A request will also be sent to Northpower Networks GIS team to scan the received SCAB against the installation and update all relative fields for the installation.

A request will also be sent to Northpower Networks Netdata team to ensure ICP status is updated AXOS. If not, Netdata team to follow up with retailer/MEP to ensure registry status is finalised.

Decommission request can then be closed out.

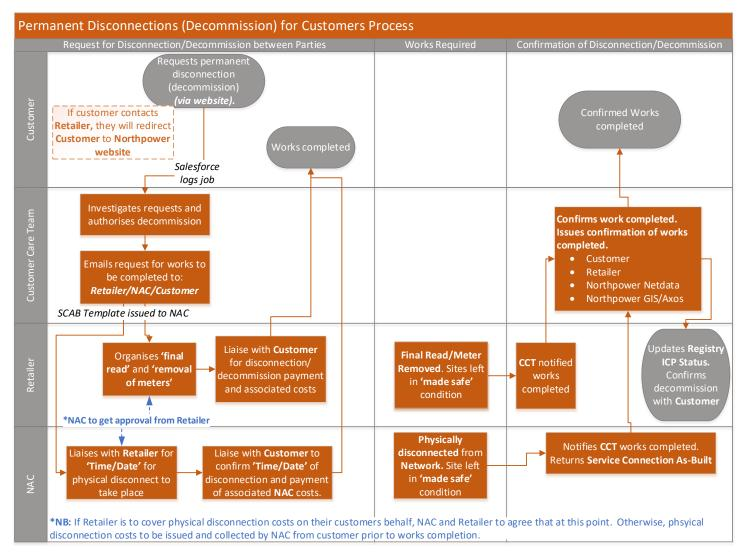
Published Date:

11/03/2025

Next Review Date:

## Northpower

#### 7.4 Permanent Disconnection Process



.

Controlled Document

Published Date: Next Review Date: Document Approver: General Manager - Customer and 11/03/2025 10/03/2028 Community

Warning: Distributed copies of this document may not be the latest. The most up-to-date version is located on the Northpower Intranet.

#### 7.5 Permanent Disconnection Scenarios

Instances, where a permanent disconnection of the installation is required, includes (but is not limited to):

- A permanent disconnection is requested by the Customer (property owner).
- The building or plant is planned to be removed, dismantled, condemned, or damaged by fire or any other destructive means and will not be replaced or repaired to an electrically safe state according to AS/NZS 3000:2007 Wiring Rules.
- As ordered by Northpower for: •
  - persistent non-compliance of the customer with Northpower network connections or operational standards,
  - o persistent breach of government legislation concerning their network connection.
  - o livening a temporarily disconnected installation by personnel not authorised by Northpower,
  - o any situation that presents a safety hazard (such as an unsafe installation and unsafe privately owned service lines, poles, and fittings).
- A line that has been isolated and un-used for over 2 years, where Northpower initiate a permanent disconnection with the line owner

An ICP can only be decommissioned where:

- the Distributor is advised by a landowner, and (if the landowner is not the customer) the Customer, or the Trader that electricity is no longer required at the ICP; or
- it is necessary to Decommission the ICP because public safety or network operation is at risk.;

#### 7.6 Ownership of Equipment

Where a permanent disconnection (decommission) results in Northpower assets being made redundant, those assets shall be recovered and returned to Northpower. Costs involved may be recovered from the Customer.

Ownership of equipment on the Customer's property may sometimes not be obvious. This shall be clearly defined before the application for disconnection is approved.

Northpower's standard Asset Ownership Identification and Demarcation Standard provides further detail on ownership.

#### 7.7 Low Voltage Disconnections

Permanent LV disconnections (decommissions) shall be carried out by a Network Approved Contractor working in accordance with Northpower's Customer Initiated Works (CIW) processes. The Customer Services Team can provide guidance on this process.

Published Date:

11/03/2025

Next Review Date:

#### 7.7.1 LV Disconnections – Technical Requirements

LV Disconnections shall be undertaken in accordance with *Appendix 2: Technical Requirements for Made Safe – Permanent Disconnections.* 

Any disconnection also requires:

- The Disconnection works to be performed to minimise disruption/interruptions to other Customers
- The network line to be left in a clean, safe condition after the Disconnection works
- As-Built information shall be provided as required in section 7.9 Completion Documentation and As-Built.

Example diagrams of Disconnections are provided in the *Appendices*, including diagrams of typical LV Overhead Disconnections and LV Underground Disconnections.

#### 7.8 High Voltage (HV) Disconnections

Permanent HV disconnections shall be carried out by Northpower Contracting working in accordance with Northpower's Customer Initiated Works processes. The Customer Service Team can provide guidance on this process.

All HV disconnections require Northpower's Network Operations Centre (NOC) approval. NOC may impose special requirements in the approval process on a case-by-case basis.

Where customers have an HV service to an Installation, all redundant Northpower owned equipment and assets (except underground cables) shall be recovered from the site where it is exclusively for that Customer. *Note: this may include line hardware, switches, transformers, CT's, VT's, SCADA (Supervisory Control and Data Acquisition) equipment, etc.* 

#### 7.8.1 HV Disconnections -Technical Requirements

HV Disconnections shall be undertaken in accordance with *Appendix 2: Technical Requirements for Made Safe – Permanent Disconnections.* 

Any Disconnection also requires:

- The Disconnection works to be performed to minimise disruption/interruptions to other Customers.
- The network line to be left in a clean, safe condition after the Disconnection works.
- As-Built information shall be provided as required in section 7.9 Completion Documentation and As-Built.

#### 7.8.2 Environmental and Health Risks for Underground Cables

Redundant underground cables owned by Northpower within the road corridor shall be cut, capped and abandoned and recorded as such in GIS (Geographical Information System).

Redundant underground cables on private property, whether covered by an easement or not, will be earthed and sealed and then transferred to the landowner. These become the property of the owner. Northpower will advise the landowner of any potential environmental or health risks associated with leaving the cable in situ.

Published Date:	Next Review Date:	Document Approver:
		General Manager - Customer and
11/03/2025	10/03/2028	Community

Once the permanent disconnection is complete, the Network Approved Contractor (i.e., the contractor carrying out the permanent disconnection works) shall submit to Northpower:

- Full details of the disconnection work and As-Built information as required in this section, within ten (10) working days following the processes outlined within Northpower's:
  - o Distribution As-Built Records Standard, and
  - Customer Initiated Works Standard  $\cap$

At a high level, the information to be submitted includes (as a minimum):

- Service Main's status (i.e., Decommissioned, Disconnected)
- Where the Service Main has been disconnected from the network .
- Which assets have been physically removed or disconnected and retired in place (installation, conductors, poles, link/fuse (HV)
- Description of works undertaken •
- Annotated (marked-up) As-Built drawing showing the reticulation removed. •

Note: Refer to Network document Distribution As-Built Records Standard for full details of information required to be submitted.

Once Northpower has received complete and accurate As-Built and works completion information, this information shall be used to:

- Update the GIS to reflect the asset changes
- Decommission the ICP and update the relevant systems, including the ICP Registry. The ICP number will be marked as decommissioned and shall not be reused.

Note - Further detailed information on ICP management is to be obtained from Northpower's Commercial & Regulatory team.

#### 7.9.1 Specific Requirement for assessment of disconnections of overhead conductors LV and HV

To remove the possibility of future issues with conductors coming into contact with other energised reticulation on the Northpower Network, the Network Approved Contractor undertaking the disconnection works must make assessment along the complete length of the overhead conductors to disconnected, to confirm these conductors do not pass under/over or are attached to any other Northpower network reticulation or assets.(e.g.: poles)

If this is found to be the case. The scope of works to complete the disconnection must be altered to include works required to remove any spans of conductors that pass under/over or are attached to any other Northpower Network reticulation or assets.

Costs for these extra works are to be collected from the customer by the NAC, as this is required to properly affect their request for disconnection.

Published Date:

11/03/2025

10/03/2028

Controlled Document

### 8.0 Disconnection of Distributed Generation (or Embedded Generation)

#### 8.1 Disconnecting Installation

Installations with distributed generation systems (either identified as export only or import/export) shall follow the exact requirements for Permanent Disconnections as detailed in this standard.

#### 8.2 Decommissioning the Generation system (only)

Where a Customer is only decommissioning their distributed generation system (so it cannot export to the Network), but the installation is not being disconnected (or decommissioned), the Customer must notify Northpower as per the *New LV Service Connections Standard.* Northpower may also require a verification visit by a Network Approved Contractor before the ICP may be changed to an import only ICP.

#### 9.0 Document Review History

Version Number	Date	Revision Notes (reason for change)	
1.0	07/12/2022	New document release. Defining clearer information for Isolations & Disconnections process and technical requirements for 'make safe'.	
		<ul> <li>Replaces</li> <li>ENS 02.01.120 Disconnected Installation Management.</li> <li>ENS 05.01.011 Retailer Managed Isolations and Re-energisations for LV Service Connections</li> </ul>	
2.0	18/09/2024	Change of disconnections/decommission processes and requirements. General revision of rest of document.	
3.0	20/10/2024	Minor changes to <i>Permanent Disconnections</i> ( <i>Decommission</i> ) for <i>Customers Process</i> added note for NAC and Retailer around physical disconnection costs.	
4.0	11/03/2025	Minor change to 7.2 with wording.	

Published Date: 11/03/2025 Next Review Date: 10/03/2028

# Appendix 1: Technical Requirements for "Made Safe"- Temporary Isolations & Disconnections

#### Technical Requirements for Made Safe – Temporary Isolations & Disconnections

Where Northpower requires an installation/service/connection to be isolated or disconnected, the installation must always be left in a safe state ("made safe"). A 'made safe' state means (wherever practicable) that the installation cannot be re-energised / livened accidentally or indirectly.

In practice, there are various installation types and connection scenarios – the following table covers the vast majority. However, where exceptions to these scenarios do occur:

- the following information should be used as guidance to achieve the outcome of 'made safe', and
- any remaining exceptions or concerns are to be escalated to the Northpower Network engineering team to provide a solution.

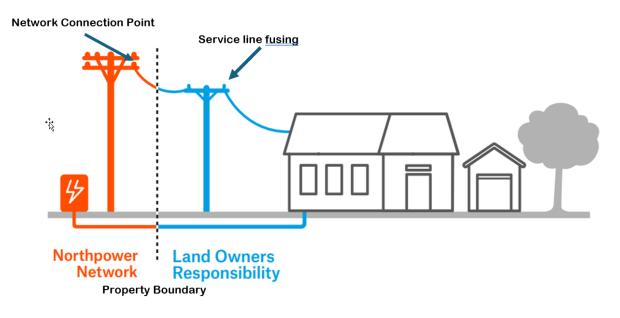
	MADE SAFE REQUIREMENTS: TEMPORARY		
TYPE OF	TEMPORARY ISOLATION	TEMPORARY DISCONNECTION (Physically disconnected, e.g. line drop)	
CONNECTION	(de-energisation only)	Note – excluded from 'Retailer Managed' Isolations	
All scenarios – apply safety warnings	Apply Safety Isolation Tag, leave Safety Card and where applicable apply a red warning disc to unsafe poles. (*Retailer managed isolations: only apply Isolation Tag)	Apply Safety Isolation Tag, leave Safety Card and where applicable apply a red warning disc to unsafe poles.	
LV Overhead Service	Remove Service Fuse (LV). Note: The service fuse may be left on the pole at cross arm height.	Apply the Temporary Isolation measures, <b>and</b> Physically disconnect the service line, coil up and securely attach to a safe location.	
LV Pole Riser Cable	Remove Service Fuse (LV). Note: The service fuse may be left on the pole at cross arm height	Apply the Temporary Isolation measures, <b>and</b> Physically disconnect, cap the cable conductor tails and coil up the conductor tails so they can be safely attached to the pole	
LV Underground Service	Remove Service Fuse (LV) in pillar or cabinet. Note: The service fuse may be left in the pillar or cabinet	Apply the Temporary Isolation measures, <b>and</b> Physically disconnect and cap the cable (leave inside pillar/cabinet)	
HV Overhead Service	Operate HV Switch, Link or Fuse - remove DO Link/Fuse. Instructions regarding earthing will come from Northpower's Networks Operation Centre (NOC)	Apply the Temporary Isolation measures, <b>and</b> Physically disconnect the service, coil up and securely attach to a safe location.	
HV Underground Service Pole Riser Cable	Operate HV Switch, Link or Fuse - remove DO Link/Fuse. Instructions regarding earthing will come from Northpower's Network's Operation Centre (NOC)	Apply the Temporary Isolation measures, <b>and</b> Physically disconnect and cap the cable.	
HV Underground Service	Operate HV Ground Mounted Switch and apply earth switch	Apply the Temporary Isolation measures, <b>and</b> Physically disconnect and cap the cable.	
Shared Transformer	Remove fuse links supplying customer's LV service	As per Temporary Isolations & any required works to physically disconnect the service	
Dedicated Transformer	Remove fuse links to LV service. However, where there is no LV isolation or fuses, then isolate using the HV switch/fuse switch	As per Temporary Isolations & any required works to physically disconnect the service	

Published Date:

11/03/2025

Next Review Date:

10/03/2028



## Appendix 2: Technical Requirements for "Made Safe" – Permanent Disconnections/Decommissions

#### Technical Requirements for Made Safe – Permanent Disconnections/Decommissions

Where Northpower requires an installation/service/connection to be disconnected, the installation must always be left in a safe state ("made safe"). A 'made safe' state means (wherever practicable) that the installation cannot be re-energised / livened accidentally or indirectly.

This is to include the safety of the remaining network connection point, and the physically disconnected customer service line.

1.0 Guy wires, blocking of poles or pole removals, may be required to achieve this, and should be included in scoping and design works (including pole calculations) required to complete a "made safe" Permanent Disconnection/Decommission.

In practice, there are various installation types and connection scenarios – the following table covers the vast majority. However, where exceptions to these scenarios do occur:

- the following information should be used as guidance to achieve the outcome of 'made safe', and
- any remaining exceptions or concerns are to be escalated to the Northpower Network engineering team to provide a solution

TYPE OF CONNECTION	MADE SAFE REQUIREMENTS: PERMANENT DISCONNECTION
All scenarios – apply safety warnings	Apply Safety Isolation Tag, leave Safety Card and where applicable apply a red warning disc to unsafe poles.
LV Overhead Service: Single installation of a pole take-off	<ul> <li>Where a single installation exists on a pole take-off:</li> <li>The pole mounted service fuse links are to be removed. The service fuse assembly . Is to remain and hold captive, any network side conductors. If in the future the connection point is to be re-used, these fuse assemblies will be upgraded at that point in time.</li> <li>Other redundant line hardware can be removed from the network pole and removed from site</li> <li>All conductors (phases/neutral/pilots) to be physically removed from fuses and hard tapped connections.</li> <li>The first span from the network connection point shall be totally removed (cut away) and: <ul> <li>(a) If <u>Customer owned</u> service: ask customer if they wish to keep it. If they want to keep it: roll up securely and place where requested. If they don't want it, then remove from site.</li> <li>(b) If <u>Network owned</u> conductor: remove from site</li> <li>(c) If removing the span of conductor may affect the structural integrity of the remaining line(s), install additional structural support e.g., guy wire</li> </ul> </li> </ul>

11/03/2025

Document Approver: General Manager - Customer and Community Controlled Document

TYPE OF CONNECTION	MADE SAFE REQUIREMENTS: PERMANENT DISCONNECTION
	<ul> <li>The customer may then remove any not-in use poles and other structural materials remaining on their property (at their own expense).</li> <li>Note: Where a <u>privately owned line</u> on a property has multiple ICP's and one ICP is to be decommissioned part way along the line, a physical disconnection by either removing a span of conductors, or at a minimum, cutting away of 'jumper' link conductors must be made to ensure there is physical separation between the conductors to remain live and the decommissioned section of line.</li> </ul>
LV Overhead Service: Several customers supplied	Where several customers are supplied from a section of overhead line crossing the private property of the customer to be disconnected, the line will usually have an easement and remain in place. Where no easement exists, Network Engineering to be made aware to identify if one should be established immediately or an alternative route shall be established to supply the remaining customers.
LV Pole Riser Cable	<ul> <li>The customer service main cable shall be disconnected from the service fuses. Where the service fuse is mounted on a pole:</li> <li>The pole mounted service fuse links are to be removed. The service fuse assembly Is to remain and hold captive, any network side conductors. If in the future the connection point is to be re-used, these fuse assemblies will be upgraded at that point in time.</li> <li>Other redundant line hardware can be removed from the network pole and removed from site</li> <li>All conductors (phases/neutral/pilots) to be physically removed from fuses and hard tapped connections.</li> <li>The customer's service main cable shall be coiled up and left on the pole if not practical to be removed from the pole</li> </ul>
LV Underground Service	<ul> <li>The customer service main cable shall be disconnected from the service fuses. Where the service fuse is mounted in a Northpower pillar or cabinet, the service fuse cartridge shall be removed.</li> <li>All conductors (phases/neutral/pilots) to be physically removed from fuses and hard tapped connections.</li> <li>Note: The service main cable tail or ends may be left in the pillar if not practical to remove from the pillar. The cable end shall be left in a way that will not interfere or come into contact with other live equipment.</li> </ul>
LV Service fuse located on the installation site rather than boundary	<ul> <li>Where the service fuse is located on the installation site rather than the boundary, the fuse assembly shall be removed.</li> <li>The service cable shall be physically disconnected from the distribution network. However, it may be necessary that a new pillar be installed on the customer's boundary and the network reticulation brought into the pillar.</li> <li><b>Note:</b> This is required when the service cable is teed off the low voltage distribution network.</li> <li>Wall mounted distribution boxes, where the distribution box may still supply existing customers or anticipated future customers, shall remain in service. If the wall is to be demolished or otherwise unsuitable for retaining the distribution box, the distribution point shall be relocated to a ground mounted distribution pillar or cabinet. Such works will usually incur significant planning and cost and so require consultation with Northpower CIW team on a case-by-case basis.</li> <li><b>Note:</b> Cable ends in any of the above situations shall be capped to prevent moisture ingress.</li> </ul>
HV Overhead Connection	<ul> <li>Note - Instructions regarding earthing will come from Northpower's Networks Operation Centre (NOC)</li> <li>The network connection point shall be permanently isolated and the first span from the customer ICP connection point shall be removed from the network.</li> <li>The conductors of the cut away span shall be effectively earthed at the next pole.</li> <li>Removing a span off a conductor may affect the structure integrity of the remaining line(s) and additional structure support e.g., guy wire.</li> <li>Controlling links or switches opened and tagged until they can be removed injunction with other works.</li> <li>The network line shall be left in a clean, safe condition, after disconnection.</li> </ul>
HV Underground Connection	<b>Note</b> - Instructions regarding localised network earthing will come from Northpower's Network Operations Centre (NOC)

Published Date: 11/03/2025 Next Review Date:

10/03/2028

Document Approver: General Manager - Customer and Community

Warning: Distributed copies of this document may not be the latest. The most up-to-date version is located on the Northpower Intranet.

TYPE OF CONNECTION	MADE SAFE REQUIREMENTS: PERMANENT DISCONNECTION
	<ul> <li>The high voltage service cable shall be de-energised and disconnected from the Northpower electricity network.</li> </ul>
	• The section of cable located in a road corridor may be left in-situ at Northpower discretion.
	• For "pole rise" the cable may be left on Northpower's pole, at Northpower's discretion, if the pole forms part of the assets supplying other customers.
	Abandoned HV cables ends shall be cut and capped at both ends.
Shared Transformer	Refer relevant LV items above.
Dedicated Transformer	Where the customer is the only customer on the distribution transformer the transformer and associated hardware shall be removed as the transformer may be able to be utilised elsewhere.

Published Date:

11/03/2025

Next Review Date:

10/03/2028